

Home Search Collections Journals About Contact us My IOPscience

Quasi-continuous horizontally guided atom laser: coupling spectrum and flux limits

This article has been downloaded from IOPscience. Please scroll down to see the full text article.

2011 New J. Phys. 13 065015

(http://iopscience.iop.org/1367-2630/13/6/065015)

View the table of contents for this issue, or go to the journal homepage for more

Download details:

IP Address: 129.175.97.14

The article was downloaded on 03/08/2011 at 12:13

Please note that terms and conditions apply.

Quasi-continuous horizontally guided atom laser: coupling spectrum and flux limits

A Bernard, W Guerin¹, J Billy, F Jendrzejewski, P Cheinet, A Aspect, V Josse² and P Bouyer

Laboratoire Charles Fabry, Institut d'Optique Graduate School, CNRS and Université Paris Sud, Campus Polytechnique, RD 128, 91127 Palaiseau, France E-mail: vincent.josse@institutoptique.fr

New Journal of Physics **13** (2011) 065015 (19pp) Received 15 December 2010 Published 28 June 2011 Online at http://www.njp.org/ doi:10.1088/1367-2630/13/6/065015

Abstract. We study in detail the flux properties of a radiofrequency (rf) outcoupled horizontally guided atom laser by following the scheme demonstrated by Guerin W *et al* (2006 *Phys. Rev. Lett.* **97** 200402). Both the outcoupling spectrum (flux of the atom laser versus rf frequency of the outcoupler) and the flux limitations imposed on operating in the quasicontinuous regime are investigated. These aspects are studied using a quasi-one-dimensional model, whose predictions are shown to be in fair agreement with the experimental observations. This work allows us to identify the operating range of the guided atom laser and to confirm its promises with regard to studying quantum transport phenomena.

¹ Current address: Physikalisches Institut Eberhard-Karls-Universität Tübingen, Auf der Morgenstelle 14, D-72076 Tübingen Germany.

² Author to whom any correspondence should be addressed.

Contents

1.	Introduction	2
2.	The radio frequency (rf) guided atom laser (GAL): principle and modeling	3
	2.1. Geometry and outcoupling scheme	3
	2.2. Hypothesis and quasi-one-dimensional (1D) model	4
3.	Outcoupling spectrum: flux versus rf	(
	3.1. Theoretical framework	6
	3.2. Semiclassical approach	6
	3.3. Outcoupling spectrum	7
	3.4. Experimental investigation	8
4.	Flux limitations for the rf GAL	10
	4.1. Weak coupling conditions	10
	4.2. Critical outcoupling spectrum	12
	4.3. Experimental investigation	13
5.	Conclusion and discussion	14
Ac	cknowledgments	1:
Αr	ppendix A. Quasi-1D model	15
_	ppendix B. Stationary longitudinal atom laser wave function $\phi_{\rm L,E}$	1
- 1	eferences	18
1/6	erer ences	10

1. Introduction

The achievement of Bose–Einstein condensation (BEC) in dilute gases has been quickly followed by the demonstration of atomic outcouplers [1–4], allowing atoms to be extracted coherently, all in the same wave function, forming a so-called *atom laser*. Continuous outcoupling [3, 4] leads to quasi-continuous atom lasers, and among them gravity-compensated guided atom lasers (GALs) [5–7] are promising tools for studying quantum transmission through obstacles [8–13], as they provide a large and constant de Broglie wavelength along the propagation. Tuning the atom laser flux should allow one to investigate both linear and nonlinear phenomena and even reach strongly correlated ones [8]. However, achieving a quasi-continuous emission requires operation in the so-called *weak coupling regime* (see e.g. [14] and references therein) such that corresponding flux limitations may restrict the envisaged applications. Thus, this work aims to characterize in detail the flux properties of the horizontally, radiofrequency (rf)-outcoupled, GAL demonstrated in [5], for the purpose of identifying the limits of the weak coupling regime.

The weak coupling limits are intimately linked to the irreversibility of the coupling process; the coupling strength has to be weak enough for the extracted atoms not to be coupled back into the trapped BEC [15–17]. In particular, the emergence of bound states as the coupling strength is increased constitutes a major limitation [18, 19] and can even result in the shutdown of the atom laser [20, 21]. In this respect, the crucial role played by the underlying force in the coupling process (arising either from the gravity acceleration in the case of free space rf outcoupling or from the two-photon momentum kick in the case of Raman outcoupling) has been stressed [14].

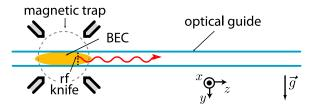


Figure 1. Generation of an atom laser by rf outcoupling from a BEC created in a hybrid opto-magnetic trap. The optical guide is horizontal such that the atoms do not undergo any acceleration after leaving the BEC zone. Note that an atom laser is emitted on each of the two sides. For clarity, only one is shown here.

This force pushes out the atoms and prevents them from being recaptured before they have left the coupling zone.

For the horizontally GAL studied here, gravity is canceled, and the extracting force is only provided by the repulsive atomic interactions with the remaining trapped BEC. This has important consequences for the flux properties. Firstly, the outcoupling spectrum, i.e. the dependence of the output flux versus the rf frequency, is profoundly modified. From a calculation based on the Fermi golden rule, we indeed show that it exhibits a very peaked shape around its maximum together with a long tail. This is in stark contrast to rf-outcoupled free falling atom lasers [3]. In practice, it results in a strong sensitivity to residual magnetic fluctuations, which should be suppressed as much as possible. Secondly, the horizontally GAL is subjected to severe flux limitations, as expected from the weakness of the extracting force. In particular, we make explicit here the link between such limitations, arising from the onset of bound states in the process as recognized in other schemes [14, 20, 21], and the so-called 'quantum pressure' associated with the confinement of the atom laser wave function around the outcoupling zone. Altogether, the maximal flux achievable is typically one order of magnitude less than that for the gravity-driven atom lasers. However, these limitations do not impair future applications in studying quantum transport phenomena, as we finally discuss.

Both aspects (the outcoupling spectrum and the weak coupling limits) are investigated using a simplified quasi-one-dimensional (1D) model, whose predictions are compared, with overall fair agreement, to the experiments. This paper is organized as follows. We present in section 2 the scheme of the GAL demonstrated in [5] and the quasi-1D model we used. Then, we study in section 3 the outcoupling spectrum and detail in section 4 the weak coupling limits. Finally, we conclude and discuss some prospects in section 5.

2. The radio frequency (rf) guided atom laser (GAL): principle and modeling

2.1. Geometry and outcoupling scheme

As depicted in figure 1, a BEC containing N_0 ⁸⁷Rb atoms is directly created inside an optomagnetic trap in the $|F, m_F\rangle = |1, -1\rangle$ magnetic state. This cigar-shaped trap is the combination of a horizontal optical guide, which generates a strong cylindrical transverse confinement (with a radial frequency ω_{\perp}), and a quadrupole magnetic field, which provides a weak longitudinal confinement (of frequency $\omega_z \ll \omega_{\perp}$) along the z-axis. The chemical potential of the BEC verifies $\mu_{\rm BEC} \gg \hbar \omega_{\perp}$, such that the BEC is well in the 3D Thomas–Fermi

(TF) regime [22]. Its density $n_{\rm 3D}({\pmb r}_\perp,z)$ (${\pmb r}_\perp$ being the radial coordinate) then has an inverted parabolic shape of radii $R_{\perp,z}=(2\mu_{\rm BEC}/m\omega_{\perp,z}^2)^{1/2}$, with m being the atomic mass.

The atom laser is generated using an rf magnetic field to coherently spin flip a small fraction of the atoms from the source BEC to the $|1,0\rangle$ state, which is insensitive (at first order) to the magnetic field. While the outcoupled atoms are still radially confined by the optical guide, they can move along the longitudinal axis z. More precisely, they feel the sum potential $V_{\rm g}({\bf r}_{\perp},z)+gn_{\rm 3D}({\bf r}_{\perp},z)$. Here, $V_{\rm g}$ takes into account the optical guide confinement together with the second-order Zeeman quadratic effect, and the second term corresponds to the mean-field interaction with the remaining trapped BEC. Here, $g=4\pi a\hbar^2/m$ is the collisional parameter and a the scattering length.

This interaction provides the necessary force to extract the atoms from the coupling zone. The atoms accelerate down the 'bump-shaped' mean-field potential until they leave the BEC region and then propagate at constant velocity v, i.e. constant de Broglie wavelength $\lambda_{\rm dB} = h/mv$ [5].

2.2. Hypothesis and quasi-one-dimensional (1D) model

In the following, we use a simplified model to describe the GAL. This relies on the assumptions listed below:

- (i) The influence of the $|1, 1\rangle$ magnetic state is negligible and we only consider a two-level system (see section 3.4).
- (ii) The BEC wave function evolves adiabatically during the outcoupling process. Apart from section 4.3, we also neglect the depletion of the BEC.
- (iii) The collisional parameter g is independent of the magnetic substate, which is approximatively the case for 87 Rb [23].
- (iv) The intra-laser interactions are negligible in the outcoupling process. Note that this does not prevent the interactions from playing a significant role along the propagation in the guide (see section 5).
- (v) The atom laser does not experience any residual force along the guide axis z: $V_g(\mathbf{r}_{\perp}, z) = m\omega_{\perp}^2\mathbf{r}_{\perp}^2/2$. This can be achieved by using the weak longitudinal optical guide confinement to compensate precisely for the second-order Zeeman effect [5].

In addition, considering the very elongated geometry ($\omega_z \ll \omega_\perp$) we adapt the usual quasi-1D approximation (see e.g. [24]) to our configuration where two magnetic substates, the atom laser and the BEC, are involved (see appendix A). For each state, such approximation supposes that the transverse wave function adjusts adiabatically along the guide axis: it sticks to the ground state of the local transverse potential, which depends on the total mean-field interaction, i.e. including both the inter- and intra-states contributions. The above hypothesis of g being independent of the magnetic substates is here of particular importance: it implies that the atom laser and the BEC experience the same mean-field interaction, i.e. the same transverse potential. Their transverse wave functions should thus be identical, and the same as when all atoms were in the same state. Consequently, the rf-induced spin flip of some atoms from the BEC to the atom laser state leaves the transverse wave function in the local ground state such that no transverse excitations should be created in the coupling zone.

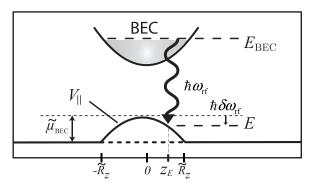


Figure 2. Effective 1D energy diagram for the outcoupling process. $V_{\parallel}(z)$ (equation (2)) is the potential seen by the atom laser state. $\tilde{\mu}_{\rm BEC} = \mu_{\rm BEC} - \hbar \omega_{\perp}$ is the corrected chemical potential and \tilde{R}_z the BEC edge. $\delta \omega_{\rm rf}$ is the frequency detuning from a coupling at the center of the condensate and z_E corresponds to the classical turning point given by equation (5) (only the z > 0 resonance is shown).

Consistent with the hypothesis of an adiabatic following along the guide, we thus assume a perfect mode matching for the atom laser emission³ and write the two-component wave function in the separate form

$$\boldsymbol{\psi} = \begin{bmatrix} \psi_{\mathrm{B}}(\boldsymbol{r}, t) \\ \psi_{\mathrm{L}}(\boldsymbol{r}, t) \end{bmatrix} = \begin{bmatrix} \phi_{\mathrm{B}}(z, t) \\ \phi_{\mathrm{L}}(z, t) \end{bmatrix} \psi_{\perp}(\boldsymbol{r}_{\perp}, z), \tag{1}$$

with the normalization condition $\int |\psi|^2 d\mathbf{r}_{\perp} = 1$. Here, the subscripts B and L refer to the BEC and the atom laser, respectively. Neglecting the intra-laser interactions, ψ_{\perp} evolves continuously from the transverse inverted parabolic shape of the BEC to the Gaussian fundamental mode of the guide.

The outcoupling process is then reduced to a 1D problem, and the derivation of the coupled quasi-1D Gross–Pitaevskii (GP) equations is detailed in appendix A. In particular, the effective 1D mean-field potential felt by the atom laser follows the BEC profile (see figure 2) and reads

$$V_{\parallel}(z) = \hbar \omega_{\perp} + \tilde{\mu}_{\text{BEC}} \left(1 - \frac{z^2}{\tilde{R}_z^2} \right) \Theta \left(1 - \frac{|z|}{\tilde{R}_z} \right), \tag{2}$$

the origin of the z-axis being at the center of the BEC. Here, Θ is the Heaviside step function, $\tilde{\mu}_{\text{BEC}} = \mu_{\text{BEC}} - \hbar \omega_{\perp}$ is the chemical potential corrected from the transverse fundamental mode energy and $\tilde{R}_z = (2\tilde{\mu}_{\text{BEC}}/m\omega_z^2)^{1/2}$. The latter corresponds precisely to the BEC edge in the quasi-1D approximation. In the following, we omit the constant in (2) and use the implicit energy shift $E \to E - \hbar \omega_{\perp}$.

³ Although the adiabatic following hypothesis has been consolidated by numerical simulations [25], transverse excitation may appear in practice as the atom laser leaves the BEC zone [5]. However, these excitations should not modify significantly our following analysis of the flux, as it mainly relies on the behavior close to the outcoupling region.

3. Outcoupling spectrum: flux versus rf

We study now the dependence of the flux *versus* the rf frequency, i.e. the outcoupling spectrum. In particular, we show that it exhibits a very peaked shape. Note that we assume throughout this section that the atom laser operates within the weak coupling regime, which is defined below. The associated conditions will be detailed in the next section.

3.1. Theoretical framework

As sketched in figure 2, the rf outcoupling process can be seen as the coupling of an initial state (BEC) to the continuum formed by the *stationary* states in the potential $V_{\parallel}(z)$. We consider here the weak coupling regime, which is defined by the regime where the coupling process is irreversible: the extracted atoms leave the coupling zone irretrievably, without any coherence with the remaining trapped BEC [15–17]. It is also commonly referred to as the Born–Markov regime [26]. In this situation, the emission is quasi-continuous and the BEC state decays exponentially, the outcoupling rate Γ (or equivalently the flux $\mathcal{F} = N_0\Gamma$) being given by the Fermi golden rule [17],

$$\Gamma(E) = \frac{\pi \hbar \Omega_{\rm rf}^2}{2} \eta(E) \left| \int \phi_{\rm B}(z)^* \phi_{\rm L,E}(z) \, \mathrm{d}z \right|^2. \tag{3}$$

In this expression, $\eta(E)$ is the 1D density of states and $\Omega_{\rm rf}$ quantifies the rf coupling strength (see appendix A). $\phi_{\rm B}$ corresponds to the longitudinal BEC wave function normalized to unity. It is well approximated by $|\phi_{\rm B}(z)| \sim (15/16R_z)^{1/2}(1-z^2/R_z^2)\Theta(1-z/\tilde{R}_z)$ except around the BEC edge $(z=\tilde{R}_z)$, where it falls to zero. Lastly, $\phi_{l,E}$ is the atom laser stationary wave function, also normalized to unity, whose energy E is selected by the rf frequency $\omega_{\rm rf}/2\pi$ via the resonance condition

$$E = E_{\rm BEC} - \hbar \omega_{\rm rf}. \tag{4}$$

The calculation of $\Gamma(E)$ according to (3) then reduces to the determination of $\phi_{L,E}$ (see appendix B). However, in most cases, a semiclassical approach is sufficient for obtaining an accurate approximation [17].

3.2. Semiclassical approach

Following the so-called Franck-Condon principle, we consider here that the outcoupling is spatially localized at the points defined by energy and momentum conservation during the coupling, i.e. the classical turning points [27]. As both the initial kinetic energy of the condensed atoms and the momentum transferred by the rf field are negligible, the turning points are defined by $V(z_E) = E$. This gives the two symmetrical positions

$$z_E = \pm \sqrt{\frac{2\hbar \,\delta\omega_{\rm rf}}{m\omega_z^2}},\tag{5}$$

where $\delta \omega_{\rm rf} = \omega_{\rm rf} - (E_{\rm BEC} - \tilde{\mu}_{\rm BEC})/\hbar$ is the frequency detuning from a coupling at the center of the condensate (see figure 2). Formally, this approach is equivalent to approximating the atom

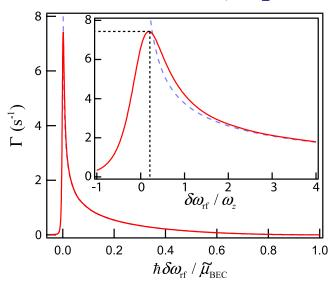


Figure 3. Outcoupling rate versus the normalized detuning $\hbar \delta \omega_{\rm rf}/\tilde{\mu}_{\rm BEC}$. Solid (red) line: outcoupling rate Γ given by the Fermi golden rule (equation (3)). Dashed (blue) line: semiclassical approximation $\Gamma_{\rm sc}$ (equation (7)). Inset: zoom of the vicinity of the zero detuning (the normalization is changed to ω_z). The parameters ($\tilde{\mu}_{\rm BEC} = 2.5 \, {\rm kHz}$, $\omega_z/2\pi = 27 \, {\rm Hz}$ and $\Omega_{\rm rf}/2\pi = 15 \, {\rm Hz}$) are those of section 3.4.

laser wave function $\phi_{L,E}(z)$ by a Dirac distribution around z_E , such that equation (3) transforms into [28]

$$\Gamma_{\rm sc}(E) = \frac{\pi \hbar \Omega_{\rm rf}^2}{2} \int dz \, |\phi_{\rm B}(z)|^2 \, \delta \left(V_{\parallel}(z) - E \right). \tag{6}$$

Considering the emission at one side, it finally reduces to the same expression as in [17],

$$\Gamma_{\rm sc}(E) = \frac{\pi \hbar \Omega_{\rm rf}^2}{2m\omega_z^2 z_E} |\phi_{\rm B}(z_E)|^2,\tag{7}$$

the gravity acceleration being replaced here by the local acceleration $g_{\rm eff} = \omega_z^2 z_E$ of the potential V_{\parallel} at the position z_E . Note that it vanishes for a coupling at the edge of BEC, i.e. for $z_E = \tilde{R}_z$ (or equivalently $\delta \omega_{\rm rf} = \tilde{\mu}_{\rm BEC}/\hbar$). As can be seen in figure 2, the outcoupling spectrum has indeed a finite support given by the corrected chemical potential in the semiclassical approach.

This approach is well justified when one outcouples at the BEC side. There, the acceleration is large enough and the first lobe of the atom laser wave function (which can be approximated by an Airy function) is narrow compared to the size of the BEC (see appendix B). However, it fails near the top of the BEC ($g_{\text{eff}} \rightarrow 0$), where the coupling rate should precisely reach its maximum. This region is thus of particular interest and calls for a more complete description.

3.3. Outcoupling spectrum

The determination of the stationary atom laser wave function $\phi_{L,E}$ is detailed in appendix B. Then, using equation (3), we calculate the outcoupling rate. The corresponding spectrum $\Gamma(\delta\omega_{rf})$ is plotted in figure 3.

As expected, the outcoupling spectrum has a total extension given by $\tilde{\mu}_{BEC}/\hbar$ and agrees well with the semiclassical expression Γ_{sc} when coupling at the BEC side ($\delta\omega_{rf}\gg\omega_z$). De facto, its validity range is very broad and a significant deviation only appears as $\delta\omega_{rf}\sim\omega_z$. Such behavior can be qualitatively understood noting that the classical turning point z_E approaches here the characteristic length $\sigma_z=(\hbar/m\omega_z)^{1/2}$ of the inverted harmonic potential (see equation (5)). Thus the curvature dominates and leads to the saturation of the first lobe of the atom laser wave function $\phi_{L,E}$ (see appendix B). We thus expect the outcoupling rate to reach a maximum around this position. Finally, it should fall rapidly to zero for $\delta\omega_{rf}\lesssim 0$, as it corresponds to the classically forbidden region. Such an analysis is refined by a zoom on this region (see the inset of figure 3). In particular, it appears that the maximum value is reached around $\delta\omega_{rf}\sim\omega_z/4$ and

$$\max_{\delta\omega_{\rm rf}}(\Gamma) \sim \Gamma_{\rm sc}\left(\frac{\delta\omega_{\rm rf}}{4}\right) = \frac{\Omega_{\rm rf}^2}{\omega_z}\,\Pi_{\sigma_z}.\tag{8}$$

Here, $\Pi_{\sigma_z} = \pi \sigma_z |\phi_B(0)|^2 / \sqrt{2}$ corresponds to the proportion of atoms contained in the region of spatial width $\pi \sigma_z / \sqrt{2}$.

Altogether, the outcoupling spectrum can be interpreted as resulting from a coupling to two continuums of different widths. On the one hand, the very narrow peak for a coupling around the BEC center corresponds to a continuum of typical width ω_z .⁴ On the other hand, the long tail for a coupling at the BEC side corresponds to a large continuum of total extension given by the chemical potential $\tilde{\mu}_{BEC}$. For a BEC in the 3D TF regime ($\mu_{BEC} \gg \hbar \omega_{\perp} \gg \hbar \omega_z$), it results in a very peaked outcoupling spectrum, in contrast with the common behavior of free falling atom lasers (see e.g. [17]).

Such a peaked shape, whose narrow width is typically around a few tens of Hertz, has important consequences for the use of such GAL. Indeed weak residual magnetic fluctuations are hardly avoidable in practice. First, those will slightly broaden the spectrum such that the narrow peak should be hard to observe experimentally. Most importantly, those may result in strong density fluctuations when coupling near the BEC center. This indicates that great attention should be paid when operating in this region. As we shall see in section 4, this statement is even more reinforced as this position corresponds to the most severe weak-coupling conditions.

3.4. Experimental investigation

We present now our experimental investigation of the outcoupling spectrum. The optical guide is created by an Nd:YAG laser ($\lambda = 1064\,\mathrm{nm}$ and $P = 140\,\mathrm{mW}$) focused on a waist of 30 $\mu\mathrm{m}$, resulting in a radial trapping frequency $\omega_{\perp}/2\pi = 330\,\mathrm{Hz}$. The weak magnetic longitudinal confinement is set to $\omega_z/2\pi = 27\,\mathrm{Hz}$. The initial BEC contains $N_0 = 1.1 \times 10^5$ atoms, corresponding to $\tilde{\mu}_{\mathrm{BEC}}/h = 2.5\,\mathrm{kHz}$.

The bias field of our Ioffe–Pritchard magnetic trap is chosen around $B_0 \sim 7 \, \mathrm{G}$ (see [30] for further details). For such bias, the Zeeman quadratic effect enables us to perform selectively the rf coupling to the atom laser state, without populating the $|1,1\rangle$ state [31]. We calibrate the coupling strength by using very short outcoupling pulses ($t_{\rm rf} \ll \hbar/\tilde{\mu}_{\rm BEC}$). There the whole BEC oscillates precisely at the pulsation $\Omega_{\rm rf}$, which is determined within a few per cent.

⁴ Consistently, equation (8) coincides with the expression for a coupling to a continuum of finite width $\hbar\omega_z$, the Rabi oscillation frequency being $\Omega_{\rm rf}\sqrt{\Pi_{\sigma_z}}$ [29].

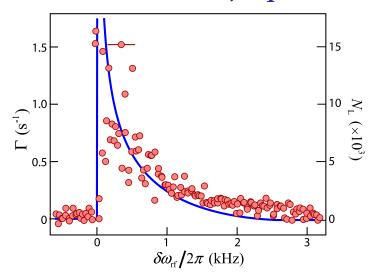


Figure 4. Experimental outcoupling spectrum $\Gamma(\delta\omega_{\rm rf})$ for the coupling strength $\Omega_{\rm rf}/2\pi=15.1\pm0.5$ Hz. Left vertical axis: outcoupled atom number $N_{\rm L}$ (for one side). Red circles: experimental results. Solid line: theoretical predictions given by equation (3). The total atom number is $N_0=1.1\times10^5$ and $\tilde{\mu}_{\rm BEC}/h=2.5$ kHz. The horizontal error bars (200 Hz rms) correspond to the uncertainty in the detuning caused by the long-term (shot-to-shot) magnetic fluctuations. Note that the detuning has been corrected from the long-term bias drift estimated around $0.4\,{\rm mG\,h^{-1}}$ (300 Hz h⁻¹).

In contrast, a quasi-continuous GAL is extracted from the BEC by applying a long and weak rf pulse. In the following, the coupling time is set to $t_{\rm rf} = 50\,{\rm ms}$. It should allow us to resolve, in principle, the peaked shape of the outcoupling spectrum ($t_{\rm rf}\gg 1/\omega_z\gg\hbar/\tilde{\mu}_{\rm BEC}$). The extracted atom number for one side, $N_{\rm L}$, is measured by fluorescence imaging and used to calculate the outcoupling rate according to $\Gamma=N_{\rm L}/N_0\,t_{\rm rf}$, the depletion of the BEC being negligible for our parameters. An experimental spectrum is shown in figure 4 for a coupling strength $\Omega_{\rm rf}/2\pi=15.1\,{\rm Hz}$ and is compared to our calculations.

For a coupling at the BEC side, we find fair agreement with the predictions, without any free parameters. However, we observe a deviation when the outcoupling position is moved towards the BEC edge. There the spectrum is broadened, leading to a total extension of the spectrum around 3 kHz, i.e. slightly above the expected value given by the chemical potential $(\tilde{\mu}_{BEC}/h = 2.5 \text{ kHz})$. Such a broadening can be traced to the presence of residual thermal atoms.

Looking at the coupling near the BEC center, the situation is balanced. On the one hand, we recover a peaked shape associated with the sharp variation in the coupling rate around the zero detuning. It shows that the rapid magnetic fluctuations have been fairly suppressed. By adjusting our data with a convoluted theoretical spectrum (not shown), we indeed found that they have a negligible effect. More precisely, this allows us to set an upper bound around $70 \,\mu\text{G}\,\text{rms}$ (50 Hz converted in frequency unit) for these short-term fluctuations. This was achieved by using a magnetic shielding and actively stabilizing the current I_0 that creates the bias field ($\Delta I/I_0 \sim 10 \,\text{ppm}\,\text{rms}$).

On the other hand, the spectrum is 'scrambled' in this region by the remaining long-term (shot-to-shot) fluctuations. Those can be estimated around $250\,\mu\mathrm{G}\,\mathrm{rms}$ ($200\,\mathrm{Hz}$) and prevent

at the moment a detailed investigation of the narrow peaked structure. *De facto*, the observed maximum outcoupling rate lies around $\Gamma \sim 1.5 \, {\rm s}^{-1}$, still far from the expected maximum (see figure 3). As we shall see in the next section, let us stress that this difference may very unlikely be attributed to saturation effects beyond the weak coupling regime.

4. Flux limitations for the rf GAL

In this section, we make explicit the weak coupling limits for the GAL. We show that they originate from the emergence of bound states in the coupling process and we especially emphasize their close link with the 'quantum pressure' for rf coupling schemes.

4.1. Weak coupling conditions

As already mentioned, the weak coupling regime is referred to as the situation where the coupling strength is low enough for the dynamics to be irreversible, i.e. well described by the Born Markov approximation. This imposes several conditions associated with different physical phenomena.

Building on the modeling of the outcoupling process as the coupling to a continuum, one can first derive a necessary condition: the memory time $t_{\rm m}$ of the continuum has to be short enough for the extracted atoms not to be coupled back to the trapped state, i.e. $\Gamma t_{\rm m} \ll 1$ [15, 16]. This finite time $t_{\rm m}$ being linked to the finite *effective* width of the continuum, $t_{\rm m} \sim \hbar/\Delta$, the condition can be equivalently written in the canonical form $\Gamma \ll \Delta$ [17, 29]. From the double structure of the outcoupling spectrum discussed in section 3.3, we expect this limit to evolve from $\Gamma \ll \omega_z$ for an outcoupling near the BEC center to $\Gamma \ll \tilde{\mu}_{\rm BEC}/\hbar$ at the BEC side.

However, a more strict condition arises from the emergence of bound states in the rf dressed basis, as first mentioned by Stenholm *et al* [32, 33] in the context of laser-induced molecular excitations. If the coupling strength is increased above a certain critical value, part of the atoms remain indeed trapped in a coherent superposition of the atom laser and BEC states, and do not escape the coupling region. Such a phenomenon leads to a strong modification of the outcoupling dynamics [18, 19] and ultimately results in the shut-down of the atom laser, as observed experimentally [14, 20, 21].

Following the analysis of Debs *et al* [14], the critical coupling strength $\Omega_{\rm rf}^c$ coincides with the adiabatic following condition in the rf dressed potentials. These potentials are shown in figure 5 for an outcoupling at the BEC side. In this case, the local acceleration $g_{\rm eff} = \omega_z^2 z_E$ is finite at the anti-crossing position (i.e. the classical turning point z_E given by equation (5)) and the results of [34] apply. From the transfer probability between the two dressed states⁵, one can therefore infer the weak coupling limit

$$\Omega_{\rm rf}^{\rm c} \sim \left(\frac{2mg_{\rm eff}^2}{\pi^2\hbar}\right)^{1/3} = \left(\frac{2}{\pi}\right)^{2/3} \left(\delta\omega_{\rm rf}\omega_z^2\right)^{1/3} \tag{9}$$

for $\delta \omega_{\rm rf} \gg \omega_z$. Such an expression shows particularly well the importance of having a large local acceleration, which pushes out the extracted atoms and prevents their recapture, to achieve a large critical coupling, i.e. a large flux [14].

⁵ The transfer probability $P \sim \exp{-(\Omega_{\rm rf}/\Omega_{\rm rf}^{\rm c})^{3/2}}$ of [34] can be seen as the extrapolation of the Landau–Zener formula for a particle starting at zero velocity at the crossing position.

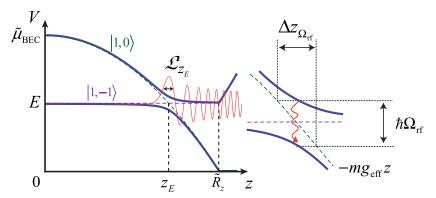


Figure 5. Energy level crossing in the dressed state basis at given rf detuning $\delta\omega_{\rm rf}$ and coupling strength $\Omega_{\rm rf}$. Dashed lines: bare potentials for the BEC ($|1,-1\rangle$) and atom laser ($|1,0\rangle$) states. Solid lines: dressed state potentials. The crossing position z_E corresponds to the classical turning point and $g_{\rm eff} = \omega_z^2 z_E$ the local acceleration. The typical anti-crossing extension is given by $\Delta z_{\Omega_{\rm rf}} = \hbar\Omega_{\rm rf}/mg_{\rm eff}$. Red line: stationary atom laser wave function $\phi_{\rm L,E}$. \mathcal{L}_{z_E} is the typical extension of the first lobe (see text).

Interestingly, one finds that the anti-crossing extension (see the inset of figure 5) corresponding to the critical coupling strength $\Delta z_{\Omega_{\rm rf}{}^{\rm c}} = \hbar \Omega_{\rm rf}^{\rm c}/mg_{\rm eff}$ coincides precisely to the typical Airy lobe size \mathcal{L}_{z_E} of the stationary atom laser wave function $\phi_{\rm L,E}$: $\Delta z_{\Omega_{\rm rf}^{\rm c}} = (\hbar^2/2m^2g_{\rm eff})^{1/3} \equiv \mathcal{L}_{z_E}$.

This suggests an alternative picture to recover the limit given by equation (9). As a matter of fact, the dressed state basis diagonalizes the bare potentials and coupling at each position, i.e. the complete Hamiltonian, except for the kinetic energy. Formally, it means that the kinetic energy term drives the coupling between the two dressed states. The decay from one state to the other is then governed by its relative importance compared to the coupling strength (see e.g. [34]). The adiabatic following condition can thus be reformulated as $E_k(z_E) \ll \hbar \Omega_{\rm rf}^{\rm c}$, where $E_k(z_E)$ is the kinetic energy at the crossing position. In the case of an rf outcoupler, no momentum kick is imparted to the atoms and, in a semiclassical picture, they leave the outcoupling zone without initial velocity. However, $E_k(z_E) \sim \hbar^2/2m\mathcal{L}_{z_E}^2$ remains finite and is given by the so-called quantum pressure associated with initial confinement. This leads directly to the criterion (9) (apart from a scaling prefactor $(2/\pi)^{2/3}$ close to unity).

For an outcoupling near the BEC center, the local acceleration vanishes and the validity of (9) breaks down. However, the above approach based on the quantum pressure can be directly extended in this region, the Airy lobe size being replaced by the harmonic oscillator size σ_z . The critical coupling then reads

$$\Omega_{\rm rf}^{\rm c} \sim \frac{\omega_z}{(2\pi^2)^{1/3}},\tag{10}$$

for $\delta\omega_{\rm rf} \lesssim \omega_z$ (for consistency, the scaling prefactor found above has been included). Note that it corresponds to the limit found in [18, 19], considering non-interacting atoms coupled into free space.

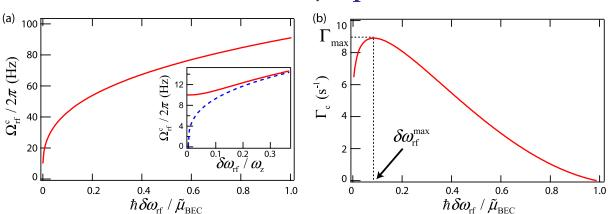


Figure 6. (a) Evolution of the critical coupling strength $\Omega_{\rm rf}^{\rm c}$ with the normalized outcoupling detuning $\hbar\delta\omega_{\rm rf}/\tilde{\mu}_{\rm BEC}$. Solid and dashed lines: $\Omega_{\rm rf}^{\rm c}$ given by equations (11) and (9), respectively. Inset: zoom around the zero detuning, with a normalization changed to ω_z . (b) Critical outcoupling spectrum $\Gamma_{\rm c}(\delta\omega_{\rm rf}) = \Gamma_{\rm sc}(\Omega_{\rm rf}^{\rm c},\delta\omega_{\rm rf})$ for the detuning range $\delta\omega_{\rm rf} \in [\omega_z/4,\,\tilde{\mu}_{\rm BEC}/\hbar]$. $\Gamma_{\rm max}$ is the maximal coupling rate and $\delta\omega_{\rm rf}^{\rm max}$ the associated detuning. The parameters are the ones of section 3.4: $\omega_z/2\pi = 27\,{\rm Hz}$ and $\tilde{\mu}_{\rm BEC}/h = 2.5\,{\rm kHz}$.

Altogether, we bridge the gap between the two domains using the phenomenological expression

$$\Omega_{\rm rf}^{\rm c}\left(\delta\omega_{\rm rf}\right) = \frac{\omega_z}{(2\pi^2)^{1/3}} \left[1 + 64\left(\frac{\delta\omega_{\rm rf}}{\omega_z}\right)^2\right]^{1/6} \tag{11}$$

over the whole coupling spectrum (see figure 6(a)).

4.2. Critical outcoupling spectrum

From the limit given by equation (11), we deduce the critical outcoupling rate $\Gamma_c = \Gamma_{sc}(\Omega_{rf}^c, \delta\omega_{rf})$ for each detuning. Note that we use here the semiclassical expression (7) and restrain the detuning range to $\delta\omega_{rf} \in [\omega_z/4, \, \tilde{\mu}_{BEC}/\hbar]$ where this approximation is accurate. The resulting critical outcoupling spectrum is plotted in figure 6(b). Here, the very peaked structure has disappeared: the sharp decrease in $\Gamma_{sc}(\delta\omega_{rf})$ is indeed partly compensated for by the concomitant increase of $\Omega_{rf}^c(\delta\omega_{rf})$. In particular, the evolution of Γ_c is rather smooth around its maximum Γ_{max} , i.e. the overall maximum outcoupling rate achievable within the weak coupling regime. Such a maximum reads

$$\Gamma_{\text{max}} \equiv \max_{\delta \omega_{\text{rf}}} \left\{ \Gamma_{\text{c}}(\delta \omega_{\text{rf}}) \right\} \sim 0.22 \frac{\omega_{z}}{(\tilde{\mu}_{\text{BFC}}/\hbar \omega_{z})^{1/3}},\tag{12}$$

the optimal outcoupling position $\delta\omega_{rf}^{max}\sim 0.08\,\tilde{\mu}_{BEC}/\hbar$ being shifted towards the BEC edge⁶.

The above upper bound (12) is of particular importance as it allows us to explicitly define the operating range of the atom laser. It imposes a strict limitation on the outcoupling rate, having in particular $\Gamma_{\text{max}} \ll \omega_z$. Considering the experimental parameters of the previous

Note that $\Gamma(\delta\omega_{rf})$ being less sensitive to residual fluctuations in this region (see section 3.3), the corresponding detuning $\delta\omega_{rf}^{max}$ is also optimal from a practical point of view.

section, one finds $\Gamma_{\rm max} \sim 8 \, {\rm s}^{-1}$, i.e. a maximum flux $\mathcal{F}_{\rm max} = N_0 \, \Gamma_{\rm max} \sim 10^6$ atoms ${\rm s}^{-1}$. This is typically one or two orders of magnitude less than with 'common' schemes (see e.g. [14]). As already mentioned, such low flux operation was expected for the GAL. It can be traced to the very weak extracting force (only due to the interaction with the BEC) experienced by the atoms.

Finally, we can estimate the critical coupling strength for a detuning $\delta\omega_{\rm rf}\sim\omega_z/4$ corresponding to the maximum outcoupling rate in the weak coupling regime (see figure 3). As shown in the inset of figure 6, we find $\Omega_{\rm rf}^{\rm c}\sim13\,\rm Hz$ around this position, leading to $\Gamma_{\rm c}\sim6\,\rm s^{-1}$. The coupling strength used to calculate the outcoupling spectrum presented in figure 3 being slightly above such a critical value ($\Omega_{\rm rf}=15.1\,\rm Hz$), effects beyond the weak coupling regime should *a priori* be taken into account in the predictions. However, those may unlikely explain the experimental observations shown in figure 4, the apparent saturation being most certainly due to the residual shot-to-shot magnetic fluctuations.

4.3. Experimental investigation

Here we investigate experimentally the flux limitations by monitoring the extracted atom number $N_{\rm L}$ (still for one side) as the coupling strength $\Omega_{\rm rf}$ is progressively increased. The trap frequencies are the same as in section 3.4 and the initial atom number is now $N_0 = 2 \times 10^5$ atoms, leading to $\tilde{\mu}_{\rm BEC}/h = 3.3$ kHz. The outcoupling time is decreased to $t_{\rm rf} = 20\,{\rm ms}$ in order to keep the BEC depletion small enough for a large outcoupling rate. The results are shown in figure 7 for three different detunings ($\delta\omega_{\rm rf}/2\pi = 0.6$, 1.3 and 2.3 kHz). Note that they correspond to outcoupling positions at the BEC side, where the extracted atom number is less sensitive to the magnetic shot-to-shot fluctuations.

As expected, $N_{\rm L}$ agrees with the semiclassical predictions⁷ for weak coupling strengths (see the inset of figure 7). However, a significant deviation appears when $\Omega_{\rm rf}$ is increased and $N_{\rm L}$ starts to saturate. If a part of the deviation can be imparted to the depletion of the BEC, it cannot fully explain the observations. This is confirmed by comparing the experimental results with the solution⁸ of $dN_{\rm L}/d(t) = \Gamma_{\rm sc}(N_{\rm B})N_{\rm B}$, $\Gamma_{\rm sc}$ still being given by equation (7) and $N_{\rm B} = N_0 - 2N_{\rm L}$ being the BEC atom number. In contrast, the numerical resolution of the coupled quasi-1D GP equations (equations (A.5) and (A.6)) fits well the experimental data, especially for the detuning $\delta \nu_{\rm rf} = 2.25 \, {\rm kHz}$ (red curve). The saturation at large $N_{\rm L}$ for the detunings $\delta \nu_{\rm rf} = 0.6$ and 1.29 kHz (green and blue curves) will be discussed below.

The disagreement between the experiments and our calculations based on the Fermi golden rule can be interpreted as a signature of the breakdown of the weak coupling regime. As a matter of fact, the onset of such deviation is well rendered, without any adjustable parameters, by the limit defined by equation (11). Thus, these observations comfort the analysis presented in section 4.1: as previously stressed for other schemes [14, 20, 21], the predominant flux limitation likely originates from the presence of bound states in the rf dressed potentials. As already mentioned, equation (11) finally allows us to properly define the quasi-continuous operating range of the GAL, which is symbolized by the gray area in figure 7. In particular, it gives a maximal $N_{\rm L}$ around 3×10^4 atoms for the parameters considered in this section, corresponding to a maximal flux $\mathcal{F}_{\rm max} \sim 1.5 \times 10^6$ atoms s⁻¹.

⁷ Using either the Fermi golden rule (3) or the semiclassical expression (7) gives negligible differences for our parameters.

⁸ An analytical solution can be derived as detailed in [35].

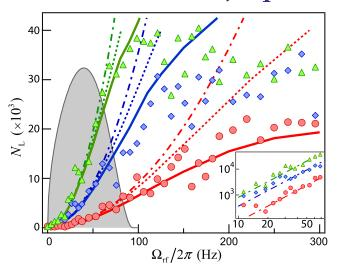


Figure 7. Experimental investigation of the weak coupling limits: the extracted atom number for one side $N_{\rm L}$ versus the coupling strength $\Omega_{\rm rf}$ for different detunings. Δ (green), $\delta\omega_{\rm rf}/2\pi=0.6\pm0.1\,{\rm kHz}$; \diamondsuit (blue), $\delta\omega_{\rm rf}/2\pi=1.3\pm0.1\,{\rm kHz}$; \diamondsuit (red), $\delta\omega_{\rm rf}/2\pi=2.3\pm0.1\,{\rm kHz}$. The outcoupling time is $t_{\rm rf}=20\,{\rm ms}$. Dash-dotted lines: semiclassical prediction $N_{\rm L}=\Gamma_{\rm sc}(\delta\omega_{\rm rf})\,t_{\rm rf}$. Dotted lines: the same with the depletion of the BEC being taken into account (see text). Solid lines: numerical resolution of the coupled quasi-1D GP equations. The gray area corresponds to the weak coupling regime defined by equation (11). Its border (thin line) is given by the parametric curve $[N_{\rm L}^{\rm c}(\delta\omega_{\rm rf}), \Omega_{\rm rf}^{\rm c}(\delta\omega_{\rm rf})], N_{\rm L}^{\rm c}=\Gamma_{\rm c}(\delta\omega_{\rm rf})t_{\rm rf}$ being the critical outcoupled atom number. The inset is a zoom, in the log–log scale, of low rf coupling strength.

Before concluding, one should stress that these results support *a posteriori* the approximations made to model the GAL and to calculate the outcoupling rate. In the weak coupling regime defined by (11) (gray area in figure 7), we found indeed no signatures on the flux properties of any (i) BEC excitations, (ii) deviations from the quasi-1D regime or (iii) effects of intra-laser interactions. For the latter, their influence is characterized by the dimensionless parameter an_L , where n_L is the atom laser linear density. In the guide, it can be estimated using $n_L \sim \mathcal{F}/v$. Considering the typical propagation velocity $v \sim (2\tilde{\mu}_{\text{BEC}}/m)^{1/2} \sim 5 \text{ mm s}^{-1}$ together with the maximal flux \mathcal{F}_{max} , one finds $(an_L)_{\text{max}} \sim 1.5$, i.e. slightly above the limit of the 1D mean-field regime defined by $an_L \lesssim 1$ (see appendix A). Increasing the flux further, the intralaser interactions will profoundly modify the atom laser transverse wave function and so the transverse dynamics. Then our quasi-1D model may fail and it could explain the differences observed between the numerical simulations and the experiments at large outcoupled atom number (green and blue curves in figure 7).

5. Conclusion and discussion

We characterized in this paper the flux properties of the GAL. In particular, we showed that a quasicontinuous emission entails severe flux limitations ($\mathcal{F} \lesssim 10^6$ atoms s⁻¹) compared to other schemes. However, it does not *a priori* alter its very good promises in studying quantum

transport phenomena, both in the linear and the nonlinear regime. The inherent weak flux is indeed balanced by the very slow velocity propagation (and thus large de Broglie wavelength) offered by the rf outcoupling. It results in not so dilute atomic beams, typically within the 1D mean-field regime ($an_L \leq 1$), as discussed above. In addition to single particle quantum effects (for instance quantum tunneling or Anderson localization), a rich variety of nonlinear phenomena can be observed, such as the atomic blockade or a soliton generation past a finite lattice [10].

As a matter of fact, nonlinear effects may show up for very dilute atomic beams, as well illustrated by the transmission through a 1D disorder slab (see e.g. [12]). There the interaction-induced localization-delocalization crossover should be observed for the critical sound velocity $c = (2\hbar\omega_{\perp}an_{\rm L}/m)^{1/2} \sim v/7$, i.e. deep in the supersonic regime. Taking v = 2 mm s⁻¹ as in [36], it corresponds to an atomic density $an_{\rm L} \sim 0.05$ (in dimensionless unit), well within the limits given in this paper.

In future, the scheme described here could be extended to other configurations. Along these lines, one may implement Raman outcoupling techniques or head towards 'all optical' techniques, similar to the one described in [6] but using Bragg transitions as an output coupler [37]. In addition, tuning the scattering length through Feshbach resonances (using a proper atomic species) would certainly offer new possibilities (see e.g. [38]).

To conclude, let us stress that complete characterization of the rf outcoupled GAL requires a detailed study of its longitudinal coherence, i.e. its energy linewidth, together with its transverse mode excitations. This will be the subject of future work.

Acknowledgments

We thank J-F Riou for fruitful discussions. This research was supported by CNRS, Direction Générale de l'Armement, ANR-08-blan-0016-01, IXSEA, EuroQuasar program of the EU. The Laboratoire Charles Fabry de l'Institut d'Optique is a member of IFRAF.

Appendix A. Quasi-1D model

We detail here the quasi-1D model for the GAL. Firstly, we derive the quasi-1D coupled GP equations for the longitudinal wave functions $\phi_B A(z, t)$ and $\phi_L(z, t)$. Secondly, we present the approximated form resulting from the assumptions listed in section 2.2.

A.1. Quasi-1D coupled Gross-Pitaevskii (GP) equations

The rf magnetic field $B_{\rm rf}\cos\omega_{\rm rf}t$ (along a direction perpendicular to the biais field B_0) couples the BEC and atom laser states. In the rotating wave approximation, it results in the 'mean-field' Hamiltonian

$$\mathcal{H} = \begin{bmatrix} \frac{-\hbar^2}{2m} \triangle - \hbar \delta \omega_{\text{rf}} + V_{\text{B}} + \frac{g}{2} |\boldsymbol{\psi}|^2 & -\frac{\hbar \Omega_{\text{rf}}}{2} \\ -\frac{\hbar \Omega_{\text{rf}}}{2} & \frac{-\hbar^2}{2m} \triangle + V_{\text{g}} + \frac{g}{2} |\boldsymbol{\psi}|^2 \end{bmatrix}, \tag{A.1}$$

where $\Omega_{\rm rf}=\mu_{\rm B}B_{\rm rf}/2\sqrt{2}$ is the coupling strength (taking the Landé factor $g_{\rm F}=-1/2$). $V_{\rm B}=V_{\rm g}+V_{\parallel,\rm B}$ is the sum of the transverse potential $V_{\rm g}=\frac{1}{2}m\omega_{\perp}^2{\bm r}_{\perp}^2$ and the longitudinal confinement

 $V_{\parallel,\rm B} = \frac{1}{2} m \omega_z^2 z^2$. As discussed in section 2.2, we write the total wave function in the separate form

$$\boldsymbol{\psi} = \begin{bmatrix} \phi_{\mathrm{B}}(z,t) \\ \phi_{\mathrm{L}}(z,t) \end{bmatrix} \psi_{\perp}(\boldsymbol{r}_{\perp}, n_{\mathrm{tot}}) \tag{A.2}$$

with the normalization condition $\int |\psi_{\perp}|^2 d\mathbf{r}_{\perp} = 1$. The global normalization is here $\int |\psi|^2 d\mathbf{r}_{\perp} dz = N_0$ such that $|\phi_B|^2 = n_B$ and $|\phi_L|^2 = n_L$ correspond, respectively, to the BEC and atom laser linear density. $n_{\text{tot}} = n_B + n_L$ is the total linear density. Following the procedure of [24] (i.e. minimizing the action associated with the functional energy $\langle \psi | \mathcal{H} | \psi \rangle$), one obtains first the transverse stationary GP equation

$$\left(-\frac{\hbar^2}{2m}\Delta_{\perp} + V_{\rm g} + g n_{\rm tot} |\psi_{\perp}|^2\right) \psi_{\perp} = \mu_{\rm eff}(n_{\rm tot}) \psi_{\perp},\tag{A.3}$$

where μ_{eff} is the effective local chemical potential. From equation (A.3), ψ_{\perp} depends implicitly on z via the total linear density, as written in (A.2). This property results from the hypothesis on g being independent of the magnetic substates.

In the so-called '1D mean-field' regime $(an_{\rm tot} \ll 1)$, the weak interactions do not perturb ψ_{\perp} , which sticks to the fundamental Gaussian mode and $\mu_{\rm eff} \sim \hbar \omega_{\perp} (1 + 2an_{\rm tot})$. In the opposite strong density regime (3D TF regime defined by $an_{\rm tot} \gg 1$), ψ_{\perp} is well approximated by an inverted parabola and $\mu_{\rm eff} \sim 2\hbar \omega_{\perp} \sqrt{an_{\rm tot}}$. Altogether, the phenomenological expression

$$\mu_{\text{eff}} = \hbar \omega_{\perp} \sqrt{1 + 4an_{\text{tot}}} \tag{A.4}$$

is very accurate for any interaction strength [39]. Using equation (A.4), one finally derives the quasi-1D coupled GP equations for the longitudinal dynamic,

$$i\hbar \frac{\phi_{\rm B}}{\partial t} = \left(\frac{-\hbar^2}{2m} \triangle - \hbar \delta \omega_{\rm rf} + V_{\parallel,\rm B} + \mu_{\rm eff}\right) \phi_{\rm B} - \frac{\hbar \Omega_{\rm rf}}{2} \phi_{\rm L},\tag{A.5}$$

$$i\hbar \frac{\phi_{L}}{\partial t} = \left(\frac{-\hbar^{2}}{2m}\Delta + \mu_{eff}\right)\phi_{L} - \frac{\hbar\Omega_{rf}}{2}\phi_{B}.$$
(A.6)

The numerical simulations presented in figure 7 are obtained from this set of equations.

A.2. Approximated form

The above set of equations can be simplified assuming (i) the adiabatic following of the BEC wave function and (ii) no intra-laser interactions ($an_L = 0$). In the TF regime, equation (A.5) reduces indeed to

$$\mu_{\text{BEC}} = \frac{1}{2} m \omega_z^2 z^2 + \hbar \omega_\perp \sqrt{1 + 4a n_{\text{B}}(z)},\tag{A.7}$$

and the BEC linear density is

$$n_{\rm B}(z) = \frac{1}{4a} \left[\left(\frac{\mu_{\rm BEC}}{\hbar \omega_{\perp}} \right)^2 \left(1 - \frac{z^2}{R_z^2} \right)^2 - 1 \right] \Theta \left(1 - \frac{|z|}{\tilde{R}_z} \right). \tag{A.8}$$

The BEC edge is located at $\tilde{R}_z = (2\tilde{\mu}_{\rm BEC}/m\omega_z^2)^{1/2} \sim R_z - \hbar\omega_\perp/2\mu_{\rm BEC}$, with $\tilde{\mu}_{\rm BEC} = \mu_{\rm BEC} - \hbar\omega_\perp$. Except around this position (where the density is extremely weak), it is very well approximated by $n_{\rm B}(z) \sim 15N_0/16R_z(1-z^2/R_z^2)^2$ ($z \ll \tilde{R}_z$), leading to the usual expression

 $\mu_{\rm BEC} = (15aN_0\hbar^2\omega_\perp^2\omega_z)^{2/5}m^{1/5}/2$. Here, the BEC depletion has been neglected but the time dependence can be included using $N_{\rm B}(t) = N_0 - 2N_{\rm L}(t)$ (where $N_{\rm L}$ is the atom number for one side) instead of N_0 in the preceding expressions.

From equation (A.4), the effective chemical potential reads finally

$$\mu_{\text{eff}}(z) = \hbar \omega_{\perp} + \tilde{\mu}_{\text{BEC}} \left(1 - \frac{z^2}{\tilde{R}_z^2} \right) \Theta \left(1 - \frac{|z|}{\tilde{R}_z} \right). \tag{A.9}$$

It acts as an effective 1D potential for the atom laser ($V_{\parallel} \equiv \mu_{\rm eff}$), whose dynamics are described by the Schrödinger equation,

$$i\hbar \frac{\phi_{L}}{\partial t} = \left(-\frac{\hbar^{2}}{2m}\frac{\partial^{2}}{\partial z^{2}} + V_{\parallel}(z)\right)\phi_{L} - \frac{\hbar\Omega_{\rm rf}}{2}\phi_{B}A. \tag{A.10}$$

For dilute atom laser beams, the intra-laser interactions can be added in a perturbative way in expression (A.4). In the guide, it corresponds to the 1D mean-field regime ($an_L \ll 1$). There, $\mu_{\rm eff} \sim \hbar \omega_{\perp} (1+2an_L)$ and the propagation of ϕ_L along the guide (with the eventual presence of an obstacle $V_{\rm obst}$) is governed by the nonlinear equation

$$i\hbar \frac{\phi_{L}}{\partial t} = \left(-\frac{\hbar^{2}}{2m} \frac{\partial^{2}}{\partial z^{2}} + V_{\text{obst}} + 2\hbar\omega_{\perp} a n_{L}\right) \phi_{L}. \tag{A.11}$$

Appendix B. Stationary longitudinal atom laser wave function $\phi_{\mathsf{L},\mathsf{E}}$

We calculate here the atom laser wave function $\phi_{\rm L,E}$ at the energy $E = \tilde{\mu}_{\rm BEC} - \hbar \delta \omega_{\rm rf}$. This is the stationary solution of the 1D Schrödinger equation in the effective potential $V_{\parallel}(z)$ (see equation (A.10)). In dimensionless units (length and energy units being, respectively, σ_z and $\hbar \omega_z/2$), it reads

$$\left[-\frac{\mathrm{d}^2}{\mathrm{d}\bar{z}^2} - \bar{z}^2 \,\Theta(1 - |\bar{z}|/\bar{R}_z) + \bar{\delta} \right] \phi(\bar{z}) = 0, \tag{B.1}$$

where $\bar{\delta} = 2\delta\omega_{\rm rf}/\omega_z$ is the frequency detuning and $\bar{R}_z = \tilde{R}_z/\sigma_z$ the corrected TF radius. In the BEC zone $(\bar{z} < \bar{R}_z)$, the potential is an inverted harmonic oscillator and the odd and even stationary solutions are [40, 41]

$$\phi_{o}(\bar{z}) = \bar{z}e^{-i\bar{z}^{2}/2} F\left(\frac{3 - i\bar{\delta}}{4} \left| \frac{3}{2} \right| i\bar{z}^{2} \right), \tag{B.2}$$

$$\phi_{e}(\bar{z}) = e^{-i\bar{z}^{2}/2} F\left(\frac{1-i\bar{\delta}}{4} \left| \frac{1}{2} \right| i\bar{z}^{2}\right), \tag{B.3}$$

where F(a|b|x) are the confluent hypergeometric functions [42]. The BEC wave function being symmetric, the odd contribution vanishes in the overlap integral of the Fermi golden rule (equation (3)). We thus only consider the even function $(\phi \ (\bar{z} \leq \bar{R}_z) = A \ \phi_e(z)$, with A a prefactor to be determined below) and restrict the analysis to $\bar{z} \geq 0$.

Outside the BEC, the wave function ϕ is connected to a stationary plane wave. Introducing a quantization box of size L, it takes the form

$$\phi(\bar{z} > \bar{R}_z) = \frac{1}{\sqrt{\bar{L}}} \sin(\bar{k}\bar{z} + \varphi), \tag{B.4}$$

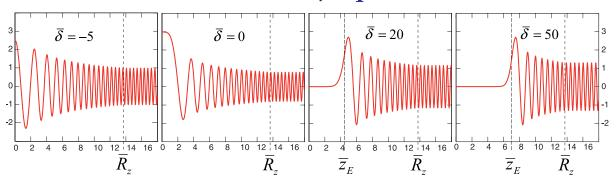


Figure B.1. Longitudinal wave function $\phi(\bar{z})$ for different normalized rf detunings ($\bar{\delta}=-5$, 0, 20 and 50). The numerical parameters ($\bar{\mu}_{\rm BEC}=2\tilde{\mu}_{\rm BEC}/\hbar\omega_z=185$, corresponding to $\bar{R}_z=13.6$) are those of section 3.4. $\bar{z}_E=\bar{\delta}^{1/2}$ is the classical turning point position in normalized unit.

with the dimensionless momentum $\bar{k} = \bar{E}^{1/2}$ associated with the atom laser kinetic energy in the guide. From the continuity of ϕ and its derivative at the BEC edge ($\bar{z} = \bar{R}_z$), the two free parameters A and φ read

$$A = \frac{e^{i\bar{R}_z^2/2}}{\sqrt{\bar{L}}} \frac{\sin(\bar{k}\bar{R}_z + \varphi)}{F(\alpha|1/2|i\bar{R}_z^2)},\tag{B.5}$$

$$\varphi = -\bar{k}\,\bar{R}_z + \arctan\left[\frac{i\bar{k}/\bar{R}_z}{1 - 4\alpha \frac{F(\alpha + 1)3/2|i\bar{R}_z^2)}{F(\alpha)1/2|i\bar{R}_z^2)}}\right]. \tag{B.6}$$

Here, $\alpha = (1 - i\bar{\delta})/4$ and we use the relation $\frac{dF}{dx}(a|b|x) = (a/b)F(a+1|b+1|x)$ [42]. Note that a WKB calculation will lead to a similar result [43], apart from around the classical turning point z_E .

From the knowledge of $\phi_{L,E}$ (see figure B.1) and ϕ_B (equation (A.8)), we calculate the overlap integral in the outcoupling rate expression (3). Here, the density of states for a 1D box of size L is $\eta(E) = L(2m/E)^{1/2}/2\pi\hbar$ (the presence of the mean-field potential in the overlap region with the BEC has a negligible effect for $L \to \infty$).

References

- [1] Mewes M O, Andrews M R, Kurn D M, Durfee D S, Townsend C G and Ketterle W 1997 *Phys. Rev. Lett.* **78** 582–5
- [2] Hagley E W, Deng L, Kozuma M, Wen J, Helmerson K, Rolston S L and Philips W D 1997 *Science* **283** 1706–9
- [3] Bloch I, Hänsch T W and Esslinger T 1999 Phys. Rev. Lett. 82 3008–11
- [4] Cennini G, Ritt G, Geckeler C and Weitz M 2003 Phys. Rev. Lett. 91 240408
- [5] Guerin W, Riou J F, Gaebler J P, Josse V, Bouyer P and Aspect A 2006 Phys. Rev. Lett. 97 200402
- [6] Couvert A, Jeppesen M, Kawalec T, Reinaudi G, Mathevet R and Guéry-Odelin D 2009 Europhys. Lett. 83 50001

Couvert A, Jeppesen M, Kawalec T, Reinaudi G, Mathevet R and Guéry-Odelin D 2008 *Europhys. Lett.* **85** 19901

- [7] Kleine Büning G, Will J, Ertmer J W, Klempt J and Arlt J 2010 App. Phys. B 100 117–23
- [8] Carusotto I 2001 Phys. Rev. A 63 023610
- [9] Leboeuf P and Pavloff N 2001 Phys. Rev. A 64 033602
- [10] Carusotto I 2002 Phys. Rev. A 65 053611
- [11] Paul T, Richter K and Schlagheck P 2005 Phys. Rev. Lett. 94 020404
- [12] Paul T, Albert M, Schlagheck P, Leboeuf P and Pavloff N 2009 Phys. Rev. A 80 033615
- [13] Gattobigio G L, Couvert A, Georgeot B and Guéry-Odelin D 2010 New J. Phys. 12 085013
- [14] Debs J E, Döring D, Altin P A, Figl C, Dugué J, Jeppesen M, Schultz J T, Robins N P and Close J D 2010 Phys. Rev. A 81 013618
- [15] Moy G M, Hope J J and Savage C M 1999 Phys. Rev. A 59 667–75
- [16] Jack M W, Naraschewski M, Collet M J and Walls D F 1999 Phys. Rev. A 59 2962-73
- [17] Gerbier F, Bouyer P and Aspect A 2001 *Phys. Rev. Lett.* **86** 4729–32 Gerbier F, Bouyer P and Aspect A 2004 *Phys. Rev. Lett.* **93** 059905
- [18] Hope J J, Moy G M, Collet M J and Savage C M 2000 Phys. Rev. A 61 023603
- [19] Jeffers J, Horak P, Barnett S M and Radmore P M 2000 Phys. Rev. A 62 043602
- [20] Robins N P, Morison A K, Hope J J and Close J D 2005 Phys. Rev. A 72 031606
- [21] Robins N P, Figl C, Haine S A, Morrison A K, Jeppesen M, Hope J J and Close J D 2006 *Phys. Rev. Lett.* **96** 140403
- [22] Dalfovo F, Giorgini S, Pitaevskii L P and Stringari S 1999 Rev. Mod. Phys. 71 463–512
- [23] Burke J P, Bohn J L, Esry B D and Greene C H 1997 Phys. Rev. A 55 R2511-4
- [24] Jackson A D, Kavoulakis G M and Pethick C J 1998 Phys. Rev. A 58 2417–22
- [25] Guerin W 2007 PhD Thesis Université Paris XI
- [26] Gardiner C W and Zoller P 1991 Quantum Noise (Berlin: Springer)
- [27] Band Y B, Julienne P S and Trippenbach M 1999 Phys. Rev. A 59 3823-31
- [28] Gerbier F 2003 PhD Thesis Université Paris VI
- [29] Cohen-Tannoudji C, Dupont-Roc J and Grynberg G 1992 *Atom-Photon Interactions: Basic Processes and Applications* (New York: Wiley)
- [30] Fauquembergue M, Riou J F, Guerin W, Rangwala S, Moron F, Villing A, Le Coq Y, Bouyer P, Aspect A and Lécrivain M 2005 *Rev. Sci. Instrum.* **76** 103104
- [31] Desruelle B, Boyer V, Murdoch S G, Delannoy G, Bouyer P, Aspect A and Lécrivain M 1999 *Phys. Rev.* A **60** R1759–62
- [32] Stenholm S and Paloviita A 1997 J. Mod. Opt. 44 2533–50
- [33] Paloviita A, Suominen K A and Stenholm S 1997 J. Phys. B: At. Mol. Opt. Phys. 30 2623–32
- [34] Zobay O and Garraway B M 2004 Phys. Rev. A 69 023605
- [35] Bernard A 2010 PhD Thesis Université Paris VI
- [36] Billy J, Josse V, Zuo Z, Bernard A, Hambrecht B, Lugan P, Clément D, Sanchez-Palencia L, Bouyer P and Aspect A 2008 *Nature* 453 891–4
- [37] Kozuma M, Deng L, Hagley E W, Wen L, Lutwak R, Helmerson K, Rolston S and Philips W D 1999 *Phys. Rev. Lett.* **82** 871–5
- [38] Duan Z, Fan B, Yuan C H, Cheng J, Zhu S and Zhang W 2010 Phys. Rev. A 81 055602
- [39] Gerbier F 2004 Europhys. Lett. **66** 771–7
- [40] Morse P M and Feshbach H 1953 Methods of Theoretical Physics (New York: McGraw-Hill)
- [41] Fertig H A and Halperin B I 1987 Phys. Rev. B 36 7969–76
- [42] Abramowitz M and Stegun I A 1972 Handbook of Mathematical Functions (New York: Dover)
- [43] Messiah A 1958 Quantum Mechanics (New York: Wiley)